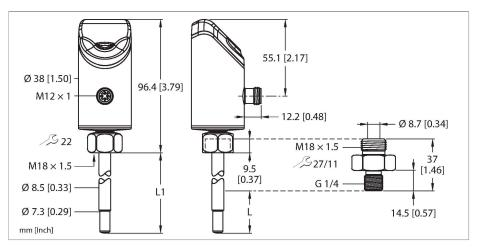


FS100-300L-04-2UPN8-H1141 Flow Sensor





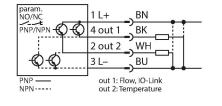
Туре	FS100-300L-04-2UPN8-H1141
ID	100001008
Medium temperature	-25+85 °C
Application area	
Mounting conditions	Immersion sensor
Application area	liquids
Bar length (L1)	45 mm
Immersion depth (L)	16.9 mm, When using the supplied adapter
Pressure resistance	300 bar
Flow Monitoring	
Standard flow range	3300 cm/s
	Any axial alignment of the sensor rod in the medium
Extended flow range	1300 cm/s
Extended flow range comment	Directed inflow to punch mark ±20 °
Switching point accuracy	130 cm/s; for water 3300 cm/s
Reproducibility	0.25 cm/s ; for water 3100 cm/s; 1080 °C
Response time T09	6 s
Response time T05	3 s
Temperature drift	0.5 cm/s × 1/K
Temperature gradient	≤ 300 K/min
Hysteresis	3 25 % of the switching point
Temperature monitoring	
Measuring range	-2585 °C
Switching point accuracy	± 2 K; for water >3 cm/s
Reproducibility	≤ 0.5 K



Features

- Screw-in adaptor with process connection G1/4" male thread included in delivery
- Sensor housing material 1.4404 (316L)
- Sensor nousing material 1.4404 (STOL)
- Medium contact material 1.4571 (316Ti)
- ■Immersion depth 16.9 mm
- Process value display with bar graph
- Flow monitoring for liquid media
- Protection classes IP66, IP67 and IP69K
- Adjustment of flow speed via teach function
- ■10...33 VDC
- \blacksquare NO/NC contact, PNP/NPN output, IO-Link
- ■Connector, M12 × 1

Wiring diagram





Functional principle

The flow sensor functions according to the calorimetric principle. The distinctive feature of this principle is that the flow rate correlates directly to the thermal loss of energy in the probe. The increased loss of energy is therefore a direct measure of an increased flow rate.



Technical data

Response time T09 12 s Response time T05 3 s Electrical data Operating voltage U _a 1033 VDC Short-circuit/reverse polarity protection yes, cyclic / yes (voltage supply) Power consumption ≤ 1.6 W, Typ. 1.3 W Voltage drop ≤ 1.8 VDC Continuous current carrying capacity of the DC switching output Overload protection Yes Insulation class III Standby delay time 1830 s Outputs Output 1 Flow: Switching output or IO-Link Output 2 Temperature: Switching output Communication protocol IO-Link Output 1 NO/NC programmable, PNP/NPN IO-Link IO-Link specification V 1.1 IO-Link specification V 1.1 IO-Link port type Class A Transmission physics COM 2 (38.4 kBaud) Frame type 2.2 Included in the SIDI GSDML Yes Programming Programming Programming options Automatic switching logic recognition, easy switching pointadjustment via touch-pads Mechanical data Housing material Stainless-steel/Plastic, 1.4404 (AISI 3161)/Grilamid Tr890 UV/Elastolan C 65 A 15 HPM 000/Ultramid A3x2G5 Adapter material Stainless steel 1.4571 (316Ti) Materials (contact with media) Connector, M12 × 1 Process connection adapter M18 × 1.5 male thread Process connection Connector, M12 × 1 Protection class Electrical connection Connector, M12 × 1 Protection class Electromagnetic compatibility (EMC) DIN EN 60947-5-9: 2007	Resolution	0.5 K
Electrical data Operating voltage U _a Short-circuit/reverse polarity protection Power consumption \$\frac{1}{2}\$ 1.6 W, Typ. 1.3 W Voltage drop \$\frac{2}{2}\$ 1.8 VDC Continuous current carrying capacity of the DC switching output Overload protection Insulation class III Standby delay time Output 1 Output 2 Temperature: Switching output Communication protocol Output function NO/NC programmable, PNP/NPN IO-Link IO-Link IO-Link specification V 1.1 IO-Link specification V 1.1 IO-Link port type Class A Transmission physics COM 2 (38.4 kBaud) Frame type 2.2 Included in the SIDI GSDML Programming Programming Programming options Automatic switching logic recognition, easy switching pointadjustment via touchpads Mechanical data Housing material Stainless-steel/Plastic, 1.4404 (AISI 316L)/Grijamid TR90 UV/Elastollan C 65 A 15 HPM 000/Ultramid A3X2G5 Adapter material Stainless steel 1.4571 (AISI 316Ti), FKM O-ring, AFM flat seal Process connection Process connection sensor M18 × 1.5 female thread Process connection adapter M18 × 1.5 male thread; G 1/4" male thread Electrical connection Connector, M12 × 1 IP66 IP67 IP69K	Response time T09	12 s
Operating voltage U₀ 1033 VDC Short-circuit/reverse polarity protection yes, cyclic / yes (voltage supply) Power consumption ≤ 1.6 W, Typ. 1.3 W Voltage drop ≤ 1.8 VDC Continuous current carrying capacity of the DC switching output 250 mA Overload protection Yes Insulation class III Standby delay time 1830 s Outputs Temperature: Switching output or IO-Link Output 1 Flow: Switching output or IO-Link Output 2 Temperature: Switching output Communication protocol IO-Link Output function NO/NC programmable, PNP/NPN IO-Link V 1.1 IO-Link port type Class A Transmission physics COM 2 (38.4 kBaud) Frame type 2.2 Included in the SIDI GSDML Yes Programming Yes Programming options Automatic switching logic recognition, easy switching pointadjustment via touch-pads Mechanical data Stainless-steel/Plastic, 1.4404 (AISI 316/E)/Grilamid TR90 UV/Elastollan C 65 A 15 HPM 000/Ultramid A3X2G5 Adapter material<	Response time T05	3 s
Short-circuit/reverse polarity protection Power consumption S 1.6 W, Typ. 1.3 W Voltage drop S 1.8 VDC Continuous current carrying capacity of the DC switching output Overload protection Insulation class III Standby delay time Outputs Output 1 Communication protocol IO-Link Output 2 Temperature: Switching output Output function NO/NC programmable, PNP/NPN IO-Link IO-Link IO-Link port type Class A Transmission physics COM 2 (38.4 kBaud) Frame type 1.2 Included in the SIDI GSDML Programming Programming options Automatic switching logic recognition, easy switching pointadjustment via touch-pads Mechanical data Housing material Stainless-steel/Plastic, 1, 4404 (AISI 316L)/Grilamid TR90 UV/Elastollan C 65 A 15 HPM 000/Ultramid A3X2G5 Adapter material Stainless steel 1,4571 (AISI 316Ti), FKM O-ring, AFM flat seal Process connection G 1/4" male thread Process connection sensor M18 x 1.5 male thread Process connection adapter M18 x 1.5 male thread Process connection Connector, M12 x 1 Protection class III 250 mA 40 VC 250 mA 418 VDC 250 mA 418 VDC 250 mA 418 v 1.5 male thread M18 x 1.5 male thread Process connection Connector, M12 x 1 Protection class III Stainless steel 1,4571 (AISI 316Ti), FKM O-ring, AFM flat seal Process connection Adapter M18 x 1.5 male thread Process connection Connector, M12 x 1 Protection class III Stainless (Connector, M12 x 1 IP66 IP67 IP69K	Electrical data	
Power consumption \$1.6 W, Typ. 1.3 W Voltage drop \$1.8 VDC Continuous current carrying capacity of the DC switching output Overload protection Yes Insulation class III Standby delay time 1830 s Outputs Output 1 Flow: Switching output or IO-Link Output 2 Temperature: Switching output Communication protocol IO-Link Output function NO/NC programmable, PNP/NPN IO-Link IO-Link specification V 1.1 IO-Link port type Class A Transmission physics COM 2 (38.4 kBaud) Frame type 2.2 Included in the SIDI GSDML Yes Programming Programming options Automatic switching logic recognition, easy switching pointadjustment via touch-pads Mechanical data Housing material Stainless-steel/Plastic, 1.4404 (AISI 316L)/Grilamid TR90 UV/Elastollan C 65 A 15 HPM 000/Ultramid A3X2G5 Adapter material Stainless steel 1.4571 (316Ti) Materials (contact with media) Stainless steel 1.4571 (316Ti) Materials (contact with media) Transmice steel of 1.4571 (AISI 316Ti), FKM O-ring, AFM flat seal Process connection G 1/4" male thread Process connection adapter M18 × 1.5 male thread; G 1/4" male thread Protection class IP66 IP67 IP69K	Operating voltage U _B	1033 VDC
Voltage drop \$1.8 VDC Continuous current carrying capacity of the DC switching output Overload protection Yes Insulation class III Standby delay time 1830 s Outputs Output 1 Flow: Switching output or IO-Link Output 2 Temperature: Switching output or IO-Link Output 1 IO-Link Output 1 NO/NC programmable, PNP/NPN IO-Link IO-Link specification V1.1 IO-Link specification V1.1 IO-Link port type Class A Transmission physics COM 2 (38.4 kBaud) Frame type 2.2 Included in the SIDI GSDML Yes Programming Programming options Automatic switching logic recognition, easy switching pointadjustment via touch-pads Mechanical data Housing material Stainless-steel/Plastic, 1.4404 (AISI 316L)/Grilamid TR90 UV/Elastollan C 65 A 15 HPM 000/Ultramid A3X2G5 Adapter material Stainless steel 1.4571 (316Ti) Materials (contact with media) Stainless steel 1.4571 (316Ti) Materials (contact with media) Stainless steel 1.4571 (AISI 316Ti), FKM O-ring, AFM flat seal Process connection G 1/4" male thread Process connection adapter M18 × 1.5 male thread; G 1/4" male thread Protection class IP66 IP67 IP69K	Short-circuit/reverse polarity protection	yes, cyclic / yes (voltage supply)
Continuous current carrying capacity of the DC switching output Overload protection Yes Insulation class III Standby delay time 1830 s Outputs Output 1 Flow: Switching output or IO-Link Output 2 Temperature: Switching output or IO-Link Output function NO/NC programmable, PNP/NPN IO-Link IO-Link specification V 1.1 IO-Link port type Class A Transmission physics COM 2 (38.4 kBaud) Frame type 2.2 Included in the SIDI GSDML Yes Programming Programming options Automatic switching logic recognition, easy switching pointadjustment via touchpads Mechanical data Housing material Stainless-steel/Plastic, 1.4404 (AISI 316L)/Grilamid TR90 UV/Elastollan C 65 A 15 HPM 000/Ultramid A3X2G5 Adapter material Stainless steel 1.4571 (316Ti) Materials (contact with media) Process connection G 1/4" male thread Process connection sensor M18 x 1.5 female thread Process connection adapter M18 x 1.5 male thread; G 1/4" male thread Procest connection Connector, M12 x 1 Protection class IP66 IP67 IP69K	Power consumption	≤ 1.6 W, Typ. 1.3 W
the DC switching output Overload protection Yes Insulation class III Standby delay time 1830 s Outputs Output 1 Flow: Switching output or IO-Link Output 2 Temperature: Switching output Communication protocol IO-Link Output function NO/NC programmable, PNP/NPN IO-Link IO-Link specification V 1.1 IO-Link port type Class A Transmission physics COM 2 (38.4 kBaud) Frame type 2.2 Included in the SIDI GSDML Yes Programming Programming options Automatic switching logic recognition, easy switching pointadjustment via touch-pads Mechanical data Housing material Stainless-steel/Plastic, 1.4404 (AISI 316L)/Grilamid TR90 UV/Elastollan C 65 A 15 HPM 000/Ultramid A3X2G5 Adapter material Stainless steel 1.4571 (316Ti) Materials (contact with media) Stainless steel 1.4571 (AISI 316Ti), FKM O-ring, AFM flat seal Process connection G 1/4" male thread Process connection sensor M18 x 1.5 male thread; G 1/4" male thread Process connection connection Connector, M12 x 1 Protection class IP66 IP67 IP69K	Voltage drop	≤ 1.8 VDC
Insulation class Standby delay time Outputs Output 1 Flow: Switching output or IO-Link Output 2 Temperature: Switching output Communication protocol IO-Link Output function NO/NC programmable, PNP/NPN IO-Link IO-Link specification V 1.1 IO-Link specification V 1.1 IO-Link port type Class A Transmission physics COM 2 (38.4 kBaud) Frame type 2.2 Included in the SIDI GSDML Programming Programming Programming options Automatic switching logic recognition, easy switching pointadjustment via touch-pads Mechanical data Housing material Stainless-steel/Plastic, 1.4404 (AISI 316L)/Grilamid TR90 UV/Elastollan C 65 A 15 HPM 000/Ultramid A3X2G5 Adapter material Stainless steel 1.4571 (316Ti) Materials (contact with media) Stainless steel 1.4571 (AISI 316Ti), FKM O-ring, AFM flat seal Process connection G 1/4" male thread Process connection sensor M18 x 1.5 female thread Process connection dapter M18 x 1.5 male thread; G 1/4" male thread Electrical connection Connector, M12 x 1 Protection class IP66 IP67 IP69K		250 mA
Standby delay time Outputs Output 1 Flow: Switching output or IO-Link Output 2 Temperature: Switching output Communication protocol IO-Link Output function NO/NC programmable, PNP/NPN IO-Link IO-Link specification V 1.1 IO-Link port type Class A Transmission physics COM 2 (38.4 kBaud) Frame type 2.2 Included in the SIDI GSDML Yes Programming Programming options Automatic switching logic recognition, easy switching pointadjustment via touch-pads Mechanical data Housing material Stainless-steel/Plastic, 1.4404 (AISI 316L)/Grilamid TR90 UV/Elastollan C 65 A 15 HPM 000/Ultramid A3X2G5 Adapter material Stainless steel 1.4571 (316Ti) Materials (contact with media) Process connection G 1/4" male thread Process connection sensor M18 x 1.5 female thread Process connection dapter M18 x 1.5 male thread; G 1/4" male thread Electrical connection Connector, M12 x 1 Protection class IP66 IP67 IP69K	Overload protection	Yes
Output 1 Flow: Switching output or IO-Link Output 2 Temperature: Switching output Communication protocol IO-Link Output function NO/NC programmable, PNP/NPN IO-Link IO-Link Specification V 1.1 IO-Link port type Class A Transmission physics COM 2 (38.4 kBaud) Frame type 2.2 Included in the SIDI GSDML Yes Programming Programming options Automatic switching logic recognition, easy switching pointadjustment via touch-pads Mechanical data Housing material Stainless-steel/Plastic, 1.4404 (AISI 316L)/Grilamid TR90 UV/Elastollan C 65 A 15 HPM 000/Ultramid A3X2G5 Adapter material Stainless steel 1.4571 (AISI 316Ti), FKM O-ring, AFM flat seal Process connection G 1/4" male thread Process connection sensor M18 x 1.5 female thread Process connection dapter M18 x 1.5 male thread; G 1/4" male thread Electrical connection Connector, M12 x 1 Protection class IP66 IP67 IP69K	Insulation class	III
Output 1 Flow: Switching output or IO-Link Output 2 Temperature: Switching output Communication protocol IO-Link Output function NO/NC programmable, PNP/NPN IO-Link IO-Link Specification V 1.1 IO-Link port type Class A Transmission physics COM 2 (38.4 kBaud) Frame type 2.2 Included in the SIDI GSDML Yes Programming Programming Programming options Automatic switching logic recognition, easy switching pointadjustment via touch-pads Mechanical data Housing material Stainless-steel/Plastic, 1.4404 (AISI 316L)/Grilamid TR90 UV/Elastollan C 65 A 15 HPM 000/Ultramid A3X2G5 Adapter material Stainless steel 1.4571 (316Ti) Materials (contact with media) Stainless steel 1.4571 (AISI 316Ti), FKM O-ring, AFM flat seal Process connection G 1/4" male thread Process connection sensor M18 x 1.5 female thread Process connection adapter Electrical connection Connector, M12 x 1 Protection class IP66 IP67 IP69K	Standby delay time	1830 s
Output 2 Communication protocol Output function NO/NC programmable, PNP/NPN IO-Link IO-Link IO-Link specification V 1.1 IO-Link port type Class A Transmission physics COM 2 (38.4 kBaud) Frame type 1.2 Included in the SIDI GSDML Programming Programming Programming options Automatic switching logic recognition, easy switching pointadjustment via touch-pads Mechanical data Housing material Stainless-steel/Plastic, 1.4404 (AISI 316L)/Grilamid TR90 UV/Elastollan C 65 A 15 HPM 000/Ultramid A3X2G5 Adapter material Stainless steel 1.4571 (AISI 316Ti), FKM O-ring, AFM flat seal Process connection G 1/4" male thread Process connection adapter M18 × 1.5 female thread Process connection Connector, M12 × 1 Protection class IP66 IP67 IP69K	Outputs	
Communication protocol Output function NO/NC programmable, PNP/NPN IO-Link IO-Link specification V 1.1 IO-Link port type Class A Transmission physics COM 2 (38.4 kBaud) Frame type 2.2 Included in the SIDI GSDML Yes Programming Programming options Automatic switching logic recognition, easy switching pointadjustment via touch-pads Mechanical data Housing material Stainless-steel/Plastic, 1.4404 (AISI 316L)/Grilamid TR90 UV/Elastollan C 65 A 15 HPM 000/Ultramid A3X2G5 Adapter material Stainless steel 1.4571 (AISI 316Ti), FKM O-ring, AFM flat seal Process connection G 1/4" male thread Process connection sensor M18 x 1.5 female thread Process connection adapter M18 x 1.5 male thread; G 1/4" male thread Electrical connection Connector, M12 x 1 Protection class IP66 IP67 IP69K	Output 1	Flow: Switching output or IO-Link
Output function NO/NC programmable, PNP/NPN IO-Link IO-Link specification V 1.1 IO-Link port type Class A Transmission physics COM 2 (38.4 kBaud) Frame type 2.2 Included in the SIDI GSDML Yes Programming Programming Automatic switching logic recognition, easy switching pointadjustment via touch-pads Mechanical data Housing material Stainless-steel/Plastic, 1.4404 (AISI 316L)/Grilamid TR90 UV/Elastollan C 65 A 15 HPM 000/Ultramid A3X2G5 Adapter material Stainless steel 1.4571 (316Ti) Materials (contact with media) Stainless steel 1.4571 (AISI 316Ti), FKM O-ring, AFM flat seal Process connection G 1/4" male thread Process connection sensor M18 x 1.5 female thread Process connection Connector, M12 × 1 Protection class IP66 IP67 IP69K	Output 2	Temperature: Switching output
IO-Link IO-Link specification V 1.1 IO-Link port type Class A Transmission physics COM 2 (38.4 kBaud) Frame type 2.2 Included in the SIDI GSDML Programming Programming Programming options Automatic switching logic recognition, easy switching pointadjustment via touch-pads Mechanical data Housing material Stainless-steel/Plastic, 1.4404 (AISI 316L)/Grilamid TR90 UV/Elastollan C 65 A 15 HPM 000/Ultramid A3X2G5 Adapter material Stainless steel 1.4571 (316Ti) Materials (contact with media) Stainless steel 1.4571 (AISI 316Ti), FKM O-ring, AFM flat seal Process connection G 1/4" male thread Process connection sensor M18 x 1.5 female thread Process connection adapter M18 x 1.5 male thread; G 1/4" male thread Electrical connection Connector, M12 x 1 Protection class IP66 IP67 IP69K	Communication protocol	IO-Link
IO-Link specification IO-Link port type Class A Transmission physics COM 2 (38.4 kBaud) Frame type 2.2 Included in the SIDI GSDML Programming Programming options Automatic switching logic recognition, easy switching pointadjustment via touch-pads Mechanical data Housing material Stainless-steel/Plastic, 1.4404 (AISI 316L)/Grilamid TR90 UV/Elastollan C 65 A 15 HPM 000/Ultramid A3X2G5 Adapter material Stainless steel 1.4571 (316Ti) Materials (contact with media) Stainless steel 1.4571 (AISI 316Ti), FKM O-ring, AFM flat seal Process connection G 1/4" male thread Process connection adapter M18 x 1.5 female thread Process connection adapter M18 x 1.5 male thread; G 1/4" male thread Electrical connection Connector, M12 x 1 Protection class IP66 IP67 IP69K	Output function	NO/NC programmable, PNP/NPN
Transmission physics COM 2 (38.4 kBaud) Frame type 2.2 Included in the SIDI GSDML Programming Programming options Automatic switching logic recognition, easy switching pointadjustment via touch-pads Mechanical data Housing material Stainless-steel/Plastic, 1.4404 (AISI 316L)/Grilamid TR90 UV/Elastollan C 65 A 15 HPM 000/Ultramid A3X2G5 Adapter material Stainless steel 1.4571 (316Ti) Materials (contact with media) Stainless steel 1.4571 (AISI 316Ti), FKM O-ring, AFM flat seal Process connection G 1/4" male thread Process connection adapter M18 x 1.5 female thread Process connection Connector, M12 x 1 Protection class IP66 IP67 IP69K	IO-Link	
Transmission physics COM 2 (38.4 kBaud) Frame type 2.2 Included in the SIDI GSDML Programming Programming options Automatic switching logic recognition, easy switching pointadjustment via touch-pads Mechanical data Housing material Stainless-steel/Plastic, 1.4404 (AISI 316L)/Grilamid TR90 UV/Elastollan C 65 A 15 HPM 000/Ultramid A3X2G5 Adapter material Stainless steel 1.4571 (316Ti) Materials (contact with media) Stainless steel 1.4571 (AISI 316Ti), FKM O-ring, AFM flat seal Process connection G 1/4" male thread Process connection sensor M18 × 1.5 female thread Process connection adapter M18 × 1.5 male thread; G 1/4" male thread Electrical connection Connector, M12 × 1 Protection class IP66 IP67 IP69K	IO-Link specification	V 1.1
Frame type Included in the SIDI GSDML Programming Programming options Automatic switching logic recognition, easy switching pointadjustment via touch-pads Mechanical data Housing material Stainless-steel/Plastic, 1.4404 (AISI 316L)/Grilamid TR90 UV/Elastollan C 65 A 15 HPM 000/Ultramid A3X2G5 Adapter material Stainless steel 1.4571 (316Ti) Materials (contact with media) Stainless steel 1.4571 (AISI 316Ti), FKM O-ring, AFM flat seal Process connection G 1/4" male thread Process connection sensor M18 × 1.5 female thread Process connection adapter M18 × 1.5 male thread; G 1/4" male thread Electrical connection Connector, M12 × 1 Protection class IP66 IP67 IP69K	IO-Link port type	Class A
Included in the SIDI GSDML Programming Programming options Automatic switching logic recognition, easy switching pointadjustment via touch-pads Mechanical data Housing material Stainless-steel/Plastic, 1.4404 (AISI 316L)/Grilamid TR90 UV/Elastollan C 65 A 15 HPM 000/Ultramid A3X2G5 Adapter material Stainless steel 1.4571 (316Ti) Materials (contact with media) Stainless steel 1.4571 (AISI 316Ti), FKM O-ring, AFM flat seal Process connection G 1/4" male thread Process connection sensor M18 x 1.5 female thread Process connection adapter M18 x 1.5 male thread; G 1/4" male thread Electrical connection Connector, M12 x 1 Protection class IP66 IP67 IP69K	Transmission physics	COM 2 (38.4 kBaud)
Programming Programming options Automatic switching logic recognition, easy switching pointadjustment via touch-pads Mechanical data Housing material Stainless-steel/Plastic, 1.4404 (AISI 316L)/Grilamid TR90 UV/Elastollan C 65 A 15 HPM 000/Ultramid A3X2G5 Adapter material Stainless steel 1.4571 (316Ti) Materials (contact with media) Stainless steel 1.4571 (AISI 316Ti), FKM O-ring, AFM flat seal Process connection G 1/4" male thread Process connection sensor M18 x 1.5 female thread Process connection adapter M18 x 1.5 male thread; G 1/4" male thread Electrical connection Connector, M12 x 1 Protection class IP66 IP67 IP69K	Frame type	2.2
Programming options Automatic switching logic recognition, easy switching pointadjustment via touch-pads Mechanical data Housing material Stainless-steel/Plastic, 1.4404 (AISI 316L)/Grilamid TR90 UV/Elastollan C 65 A 15 HPM 000/Ultramid A3X2G5 Adapter material Stainless steel 1.4571 (316Ti) Materials (contact with media) Stainless steel 1.4571 (AISI 316Ti), FKM O-ring, AFM flat seal Process connection G 1/4" male thread Process connection sensor M18 x 1.5 female thread Process connection adapter M18 x 1.5 male thread; G 1/4" male thread Electrical connection Connector, M12 x 1 Protection class IP66 IP67 IP69K	Included in the SIDI GSDML	Yes
easy switching pointadjustment via touch- pads Mechanical data Housing material Stainless-steel/Plastic, 1.4404 (AISI 316L)/Grilamid TR90 UV/Elastollan C 65 A 15 HPM 000/Ultramid A3X2G5 Adapter material Stainless steel 1.4571 (316Ti) Materials (contact with media) Stainless steel 1.4571 (AISI 316Ti), FKM O-ring, AFM flat seal Process connection G 1/4" male thread Process connection sensor M18 x 1.5 female thread Process connection adapter M18 x 1.5 male thread; G 1/4" male thread Electrical connection Connector, M12 x 1 Protection class IP66 IP67 IP69K	Programming	
Housing material Stainless-steel/Plastic, 1.4404 (AISI 316L)/Grilamid TR90 UV/Elastollan C 65 A 15 HPM 000/Ultramid A3X2G5 Adapter material Stainless steel 1.4571 (316Ti) Materials (contact with media) Stainless steel 1.4571 (AISI 316Ti), FKM O-ring, AFM flat seal Process connection G 1/4" male thread Process connection sensor M18 x 1.5 female thread Process connection adapter M18 x 1.5 male thread; G 1/4" male thread Electrical connection Connector, M12 x 1 Protection class IP66 IP67 IP69K	Programming options	easy switching pointadjustment via touch-
316L)/Grilamid TR90 UV/Elastollan C 65 A 15 HPM 000/Ultramid A3X2G5 Adapter material Stainless steel 1.4571 (316Ti) Materials (contact with media) Stainless steel 1.4571 (AISI 316Ti), FKM O-ring, AFM flat seal Process connection G 1/4" male thread Process connection sensor M18 x 1.5 female thread Process connection adapter M18 × 1.5 male thread; G 1/4" male thread Electrical connection Connector, M12 × 1 Protection class IP66 IP67 IP69K	Mechanical data	
Materials (contact with media) Stainless steel 1.4571 (AISI 316Ti), FKM O-ring, AFM flat seal Process connection G 1/4" male thread Process connection sensor M18 x 1.5 female thread Process connection adapter M18 x 1.5 male thread; G 1/4" male thread Electrical connection Connector, M12 x 1 Protection class IP66 IP67 IP69K	Housing material	316L)/Grilamid TR90 UV/Elastollan C 65
O-ring, AFM flat seal Process connection G 1/4" male thread Process connection sensor M18 x 1.5 female thread Process connection adapter M18 x 1.5 male thread; G 1/4" male thread Electrical connection Connector, M12 x 1 Protection class IP66 IP67 IP69K	Adapter material	Stainless steel 1.4571 (316Ti)
Process connection sensor M18 x 1.5 female thread Process connection adapter M18 x 1.5 male thread; G 1/4" male thread Electrical connection Connector, M12 x 1 Protection class IP66 IP67 IP69K	Materials (contact with media)	
Process connection adapter M18 × 1.5 male thread; G 1/4" male thread Electrical connection Connector, M12 × 1 Protection class IP66 IP67 IP69K	Process connection	G 1/4" male thread
thread Electrical connection Connector, M12 × 1 Protection class IP66 IP67 IP69K	Process connection sensor	M18 x 1.5 female thread
Protection class IP66 IP67 IP69K	Process connection adapter	•
IP67 IP69K	Electrical connection	Connector, M12 × 1
Electromagnetic compatibility (EMC) DIN EN 60947-5-9: 2007	Protection class	IP67
	Electromagnetic competibility /EMC\	



Technical data

Environmental conditions	
Ambient temperature	-40+80 °C
	(UL: -25+80 °C)
Storage temperature	-40+80 °C
Shock resistance	50 g (11 ms) DIN EN 60068-2-27
Vibration resistance	20 g (552000 Hz)DIN EN 60068-2-6
Tests/approvals	
Approvals	CE cULus
UL registration number	E516036
Display	LED display functions for status of supply voltage, switching states and teach processes. Process indicators via bar graph.
MTTF	120 years acc. to SN 29500 (Ed. 99) 40 °C

Mounting instructions



Product features



Inclined display

The user interface is tilted by 45°, offering a high level of comfort when operating and reading values

FLOW and TEMP LEDs

Two LED displays which are visible from almost all directions indicate the status of the outputs and the active teach mode.

Status LEDs

Additional LED displays provide information about the status of the power supply, faults and the locking function and—if available—IO-Link communication.

Process value display

The generous 11-segment bicolor LED bar displays either the flow or temperature values in an easy-to-read manner.

Label

The translucent front cap and the metal housing are scratch-resistant and are inscribed in a contrasting color using a laser.

MODE, ENTER and SET

Touch pads allow menus to be navigated reliably — without wear and tear and with no need for additional sealing.

Alignment

The sensor head can be freely rotated within a range of 340°, simplifying the alignment of the electrical connection and user interface following installation.

Translucent front cap

The front cap is made from scratch-resistant, temperature-resistant, translucent plastic.

Modular Concept

The portfolio exhibits a variable and modular mechanical concept. The neutral M18 coupling nut on the sensor and the various screw-in adapters allow a variable process connection based on the usage requirements. Fast and flexible thanks to using neutral stock and spare parts as required.

Temperature measurement

Based on the calorimetric principle, the sensor also offers the option, in addition to monitoring the flow rate, of measuring the medium temperature. If in addition to the flow rate the medium temperature is also important, both process variables can be determined and evaluated independently of each other.

DeltaFlow

The implemented DeltaFlow monitoring supports error-free teaching by only enabling all teach processes once the flow rate to be monitored has settled at a constant level.

Auto Detection PNP/NPN

The automatic setting of the sensor output signal supports error-free configuration of the sensor on connection to the remote IO environment. The sensor automatically activates the output type that corresponds to the signal type of the input card connected. This function is activated by default and can also be configured specifically as required.

Programmable NO/NC

The switching outputs can optionally be used as normally open or normally closed. If the sensors have more than one switching output, these can be configured differently. Each switching output is configured as normally open by default.

Back to pre- and factory settings Both Back to functions offer the option of resetting the current settings. Back to Pre-Settings replaces the current settings with the previous settings. Back to Factory Settings resets the sensor to the factory settings.

Lock function (Loc/unLoc)

The touch buttons can be locked/unlocked. When the key lock is activated, a teach-in process cannot be initiated. This prevents parameters from being modified accidentally, for example.

Teach functions (Quick and MAX/MIN) Quick Teach allows quick teaching in of the switchpoint without teaching in a separate MAX/MIN range. With MAX/MIN Teach on the other hand, the flow range to be monitored is scaled to two limit values to be taught and the switchpoint is set within these two limits. Sensors with a switching output have both modes, whereas sensors without a switching output only have MAX/MIN Teach.



LED display

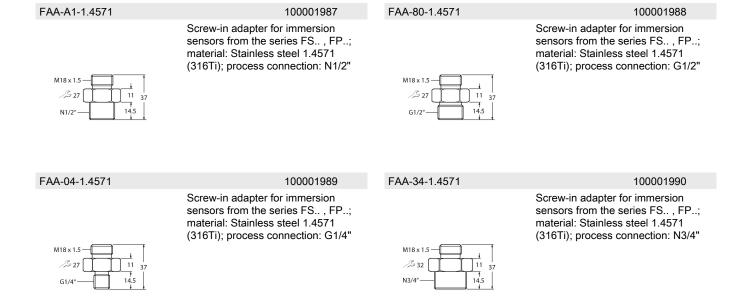
LED	Color	Status	Description
PWR	Green	On	Operating voltage applied
			Device is operational
		Flashing	Operating voltage applied
			IO-Link communication active
			(inverted flash with T on 900 ms and T off 100 ms)
FLT	Red	led On	Error displayed
			(for error pattern in combination with LEDs see manual)
		Off	No errors displayed
LOC	Yellow	On	Device locked
		Off	Device unlocked
		Flashing	Locking/unlocking process active
FLOW	Yellow	On	NO: Flow switchpoint exceeded (output "high")
			NC: Flow below minimum switchpoint (output "high")
		Off	NO: Flow below minimum switchpoint (output "low")
			NC: Flow switchpoint exceeded (output "low")
		Flashing	Teach mode/display of diagnostic data
			(see manual for specification)
TEMP	Yellow	On	NO: Temperature switchpoint exceeded (output "high")
			NC: Temperature below minimum switchpoint (output "high")
		Off	NO: Temperature below minimum switchpoint (output "low")
			NC: Temperature switchpoint exceeded (output "low")
		Flashing	Teach mode/display of diagnostic data
			(see manual for specification)

For detailed description of the display patterns and flashing codes, see manual D100002084

IO-Link process data image

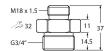
Bit	15 14 13 12 11 10 9 8 7 6 5 4 3 2 1	0
Byte n	14 Bit Process Value (TEMP) State Out 2 (TEMP)	State Out 1 (FLOW)
Bit	31 30 29 28 27 26 25 24 23 22 21 20 19 18 17	16
Byte n+1	16 Bit Process Value (FLOW)	

Accessories



FAA-81-1.4571 100001991

Screw-in adapter for immersion sensors from the series FS.., FP..; material: Stainless steel 1.4571 (316Ti); process connection: G3/4"



Accessories

