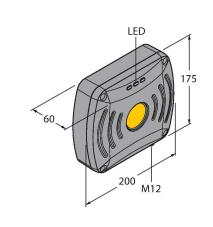


# TN865-Q175L200-H1147 UHF Read/Write Device



### Technical data

Туре	TN865-Q175L200-H1147		
ID	7030452		
Approvals	CE		
Electrical data			
Operating voltage	1224 VDC		
DC rated operational current	≤ 1000 mA		
Data transfer	Alternating electromagnetic field		
Technology	UHF RFID		
Region (UHF)	Europe, India, Turkey, South Africa (865…868 MHz)		
Radio communication and protocol stan- dards	ISO 18000-63 EPCglobal Gen 2		
Channel spacing	200 kHz		
Output power	1 W (ERP), adjustable		
Antenna polarization	RHCP		
Antenna HPBW	90°		
Output function	4-wire, Read/Write		
Mechanical data			
Mounting conditions	Non-flush		
Ambient temperature	-20+50 °C		
Design	Rectangular		
Dimensions	200 x 175 x 60 mm		
Housing material	Aluminium, AL, Silver		
Active area material	Plastic, ABS, black		
Vibration resistance	55 Hz (1 mm)		
Shock resistance	30 g (11 ms)		
Protection class	IP67		
Electrical connection	M12 × 1		



### Features

Rectangular, height 60 mm

Active face in front

Plastic, ABS

Device only suitable for operation within the European Union (EU) at 865...868 MHz

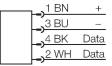
### .../S2503 Connectors

) +
_
l Data
Data

### .../S2500 Connectors

 1 BN	+
3 BU	-
4 WH	Data
2 BK	Data

### .../S2501 Connectors



## Functional principle

The UHF read/write heads form a transmission zone, the size of which may vary depending on the combination of read/write head and tag used.



### Technical data

MTTF

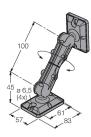
MTTF	51 years acc. to SN 29500 (Ed. 99) 40 °C	
Power-on indication	LED, Green/Yellow/Red	
Diagnostic display	different settings	
Packaging unit	1	

The read/write distances only represent standard values measured under laboratory conditions, free from any influences caused by surrounding materials.

Attainable distances may vary due to component tolerances, mounting conditions, ambient conditions and material qualities, especially when mounted in metal. Testing of the application under real operating conditions is therefore essential, especially with on-the-fly reading and writing! Due to the higher energy needs of the transponder for a write operation, the range is reduced to approximately 40-60 % of the reading range.

### Accessories

#### RH-Q240L280/Q280L640



7030296 Arm bracket for UHF RFID read/write heads TNxxx-Q175L200-H1147, TNxxx-Q240L280-H1147 and TNxxx-Q280L640-H1147

### Accessories

Dimension drawing	Туре	ID	
M12x1 015 5 14 + 115 + + + 42 - + 495 - + + 495 - + + 495 - + + 495 - + + 495 - + + 495 - + + + 495 -	RK4.5T-2-RS4.5T/S2500	6699200	BL ident cable, M12 female connector, straight to M12 male connector, straight, cable length: 2 m, jacket material: PUR, yellow; other cable lengths and qualities available, see www.turck.com
M12 x 1 2 14 2 14 M12 x 1 • 5 5 2 3	RSCV-RKCV5500-2M/S2500	6633193	Cable for RFID applications in the food industry, M12 connector, straight to M12 female connector, straight, cable length: 2 m, jacket material: PPEDEM, white; other cable lengths and qualities available, see www.turck.com